# Performance Evaluation of MQTT Broker Servers Deployed in the Cloud

Evaluación de Desempeño de Servidores Supervisores MQTT Instalados en la Nube

#### Fernando Pazos

Technology and Administration Department. National University of Avellaneda.

Mario Bravo 1460, Piñeyro, B1868, Buenos Aires, Argentina.

fapazos@undav.edu.ar

Abstract. Communication between devices on a network requires the use of protocols. On internet there are well known protocols that can be used both in the architecture of a server with multiple clients as well as in a machine to machine (M2M) communication. In Internet of Things (IoT) applications, network communication can be supervised by a server denoted as broker, and the most widely used application layer protocol for this purpose is MQTT (Message-Queuing Telemetry Transport). This paper compares the performance of eight publicly available MQTT brokers deployed in the cloud in three experiments under different stress conditions. The goal is to choose the most suitable broker to be used in the communication between a Cubesat-type nanosatellite and the land terminal.

Resumen La comunicación entre dispositivos en una red exige el uso de protocolos. En internet hay protocolos muy conocidos que pueden ser usados tanto en la arquitectura de un servidos con múltiples clientes como en una comunicación máquina a máquina (M2M). En aplicaciones de Internet de las Cosas (IoT), la comunicación en una red puede ser administrada por un servidor denominado supervisor, y el protocolo más ampliamente usado en la camada de aplicación con este propósito es MQTT (Message-Queuing Telemetry Transport). Este artículo compara el desempeño de ocho servidores supervisores instalados en la nube disponibles publicamente en tres experimentos bajo diferentes condiciones de exigencia. El objetivo es elegir el supervisor más adecuado para ser usado en la comunicación entre un nanosatélite del tipo Cubesat y el terminal de Tierra.

**Keywords:** Internet of Things · MQTT protocol · MQTT brokers

#### 1 Introduction

The present work is part of a larger project implemented by a consortium of Argentine universities that aims to place a Cubesat-type nanosatellite in Earth's orbit. One of the objectives of this project is to promote a space laboratory for the provision of Internet of Things (IoT) services. In particular, the National University of Avellaneda is responsible for the study and recommendation of the most suitable On-Board Computer (OBC) for use in IoT, as well as the study of all the relevant aspects about the communication between the nanosatellite and the land terminal (see [15] for details).

A crucial issue to be resolved in order to put a nanosatellite into orbit is to establish reliable communication with the Earth terminal. An on-board computer (OBC) must store information collected by the sensors installed on the satellite and send it whenever requested by a client. As the connection time is only a few minutes per day according to the orbital period, the OBC must store all the data collected daily and send it securely during the connection time. This issuance is carried out via the internet [15].

Internet of Things (IoT) applications connect many different types of devices on an internet network, which are able to share information without any human-to-human or human-to-computer interaction.

Received January 2024; Accepted March 2024; Published May 2024

This technology is growing exponentially around the world, and every day more objects are manufactured with internet connection capabilities; it is estimated that today there are 26 billion devices with some internet connection system and this number will reach 74.44 billion by 2025 [8, 17].

There exist several architectures for connecting an IoT device with another device, either client or server. In the present project a machine-to-machine (M2M) communication between the satellite and the land terminal, which must receive and store the data sent for further analysis, must be implemented.

There are different communication protocols for the transmission of data in IoT and M2M systems. At the network layer, communication protocols may include LoRaWAN, SigFox, Cellular/4G/5G, Zigbee, Zwave, WiFi and NFC technologies. In IoT applications based on the TCP/IP model at the transport layer, there are many application layer protocols available to select for various needs of IoT systems. Some of the most commonly used include CoAP (Constrained Application Protocol), AMQP (Advanced Message Queuing Protocol), XMPP (Extensible Messaging and Presence Protocol) and HTTP (Hypertext Transfer Protocol). However, in M2M communication the most widely used is MQTT (Message-Queuing Telemetry Transport) [20, 2, 9].

Fig. 1 shows some internet communication protocols at different layers.

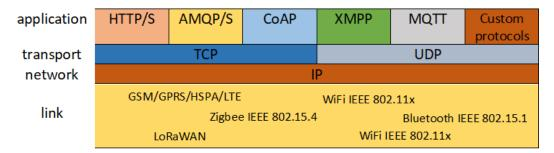


Fig. 1: Some of the most used communication protocols on the internet

MQTT protocol was created and released by IBM in 1999. It is based on the asynchronous publishing/subscribing topology of small messages, tipically of a few bytes, which makes this protocol suitable for connecting remote devices. Some of the advantages of using MQTT include [25, 4]:

- It is asynchronous with different levels of quality of service, which is important in cases where the internet conection is not reliable.
- It is suitable for applications with low bandwidth because it is designed to send very short messages.
- It does not require much software to implement a client terminal. It can be implemented with an extremely lightweight code so it can be deployed on microcontrollers and devices having limited processing capabilities and memory such as Arduino, Raspberry Pi, among other low-power machines.
- It can send encrypted data and can use credentials to protect the messages sent.

This protocol is widely used in a number of industries such as automotive, oil and gas among many others as well as in healthcare, home automation, etc. (see details in [20, 2, 4, 25, 9]).

# 1.1 The MQTT protocol

The implementation of a communication network using MQTT as application layer protocol requires the control and management by a back-end server on the internet. This server is denoted as *broker*. The broker is responsible for receiving and delivering messages sent by the clients connected to the network. The architecture of the network managed by the broker is a star configuration. The clients connected to the broker play subscriber and publisher roles. The publishers send messages on a topic

head to the broker, which delivers them to the subscribers that have previously subscribed to that topic [25]. Topics can be considered as the subject of the message. Of course, communication is bidirectional, so the clients that publish in a topic can be subscribed to other topics, thus receiving the messages published by other clients. The maximum message size supported by MQTT is 256 MB.

The message format is 'topic': 'payload', where

- Topic: "key" or identification of the message published. The topic name is an UTF-8 encoded string used to deliver the message to the clients subscribed to it.
- Payload: string containing the message itself formatted as an array of characters.

The topic can have subtopics (separated by a forward slash) in a hierarchical structure. For example

# "Home/Bedroom/DHT22/temperature"

Subscribers can subscribe to an individual topic or a set of subtopics using "wildcards" [4]. There exist two wildcards, a single-level one '+', and a multi-level one '#'. For example, a client who subscribes to the topic

## "Home/+/DHT22/temperature"

will receive all the messages sent by the publishers with four subtopics where the first, third and fourth ones are "Home", "DHT22" and "temperature", respectively.

A client who subscribes to the topic

# "Home/Kitchen/#"

will receive all the messages sent by the publishers where the two first subtopics are "Home" and "Kitchen". Of course, both wildcards can be used in a topic. For exemple

#### • "Home/+/DHT22/#"

The client who subscribes to this topic will receive all the messages where the first and the third subtopics are "Home" and "DHT22", respectively.

Fig. 2 shows a simplified star scheme of the publisher/subscriber model, where a temperature sensor publishes the measured data with the topic "temperature"; two clients subscribed to this topic receive the message.

MQTT runs on a TCP/IP transport layer socket using ports 1883 for non-encrypted communication and 8883 for encrypted communication using SSL/TSL (Transport Security Layer) connection.

MQTT supports 14 types of messages, where the most commonly used are CONNECT, DISCONNECT, PUBLISH, SUBSCRIBE, UNSUBSCRIBE. Table 1 (extracted from [4]) shows them. The type of message is specified in the four first bits of the first byte of the header.

MQTT supports three levels of quality of service (QoS) to ensure message transport realibility both from the publishers to the broker as well as from the broker to the subscribers. These levels of quality of service are described as follows [4, 13].

- QoS 0 (At most once, or "fire and forget"): Messages are sent at most once and it does not provide guarantee delivery of a message. The sender sends the message and does not store it. The receiver does not acknowledge its receiving. Messages can be lost; there is no retransmission.
- QoS 1 (At least once): Messages are sent at least once. The sender sends a message and expects to receive an acknowledgment from the receiver (a PUBACK packet). If the receiver does not acknowledge receipt, or the message is lost, the sender resends the message by setting the value of the duplicate flag in the header by 1, until acknowledgment is achieved.
- QoS 2 (Exactly once): Messages are sent exactly once by using 4-way handshaking (see description in [18, p. 4]). Clients and server exchange the packets PUBREC, PUBREL and PUBCOMP in order to ensure the message reception. This is the slowest of all the levels and increases the communication load but is the best option when message duplication is not allowed.

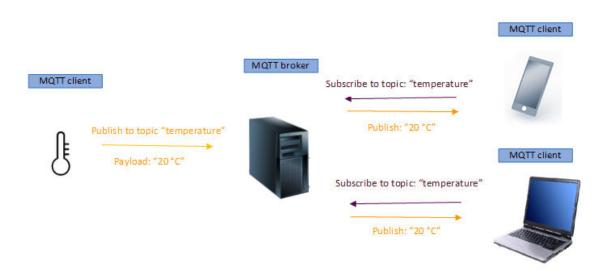


Fig. 2: Example of the publisher/subscriber configuration

Table 1: Messages supported by the MQTT protocol  $\,$ 

| Control packet | direction of flow                          | description                                 | fields added to the header |
|----------------|--|---|----------------------------|
| CONNECT        | Client to server                           | Client request to connect to server         | several                    |
| CONNACK        | Server to client                           | Connect acknowledgment                      | none                       |
| PUBLISH        | Client to server<br>or<br>Server to client | Publish message                             | TOPIC+PAYLOAD              |
| PUBACK         | Client to server<br>or<br>Server to client | Publish acknowledgment                      | none                       |
| PUBREC         | Client to server<br>or<br>Server to client | Publish received (assured delivery part 1)  | none                       |
| PUBREL         | Client to server<br>or<br>Server to client | Publish release (assured delivery part 2)   | none                       |
| PUBCOMP        | Client to server or Server to client       | Publish completed (assured delivery part 3) | none                       |
| SUBSCRIBE      | Client to server                           | Client subscribe request                    | TOPIC                      |
| SUBACK         | Server to client                           | Subscribe acknowlegdment                    | none                       |
| UNSUBSCRIBE    | Client to server                           | Unsubscribe request                         | TOPIC                      |
| UNSUBACK       | Server to client                           | Unsubscribe acknowledgment                  | none                       |
| PINGREQ        | Client to server                           | Ping request                                | none                       |
| PINGRESP       | Server to client                           | Ping response                               | none                       |
| DISCONNECT     | Client to server                           | Client is disconnecting                     | none                       |

Other parameters to be set when using the MQTT protocol include

- keep alive interval: maximum time for which a client must publish a message or to send a PING
  request to the broker in order not to be disconnected from the network. This value is set by the
  client in the CONNECT packet.
- retain-flag: in a PUBLISH packet, this flag indicates whether the broker should store a message for delivery to clients that later subscribe to that topic.
- *SSL certificate*: indicates whether the communication is encrypted using the TLS (Transport Layer Security) protocol.
- last will and testament: topic and payload that can be published by a client when connected. The payload is delivered to the clients subscribed to this topic when the connection with the sender is lost (because no requests were sent to the broker during the keep alive interval). Typically, the will warns other clients that the connection with the sender has been lost unexpectedly.

Fig. 3 shows the structure of a message.

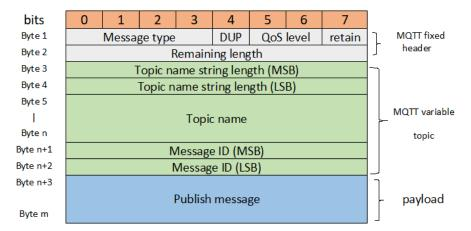


Fig. 3: Structure of a MQTT message showing the header, the topic and the payload

More information about the MQTT protocol can be found in [4, 2, 18, 25, 26].

#### 1.2 MQTT Brokers

There exists a number of publicly available MQTT brokers with very diverse configurations and features. In [3] some of them are listed.

Some brokers require registration and credentials (username and password) must be provided for connection. Some of them are deployed in the cloud, and clients only have to connect to use their service, whereas others require the installation of a software on a local server which will be used as broker to manage the communication between clients. Some of them present a *dashboard* on a web page where all the messages received and delivered by the broker are printed. Some brokers allow the clients to establish encrypted communication with an SSL/TLS certificate, whereas others do not. The use of some of these brokers is free, others are not.

There exist many studies comparing the efficiency of the MQTT protocol in IoT applications against that presented by other protocols (see, for example [22, 27]). Also, many works compare the performance of several MQTT brokers under different conditions (see [16–18] and references therein).

Next, we report a few relevant articles presented in the literature.

In [17] the authors presents a very complete work where the properties and features of various MQTT implementations, i.e. brokers and libraries currently available in the public domain are compared. An exhaustive report on the literature on research involving the MQTT protocol is also presented.

In [12] seven brokers are analyzed from a security point of view by performing a DoS attack and information gathering techniques on the broker. The the vulnerability of each one is compared and in order to find out the least vulnerable broker that can be used for secure communication between IoT devices. The broker tested are Mosca, HBMQTT, VerneMQ, Apache ActiveMQ, HiveMQ, RabbitMQ and Eclipse Mosquitto.

In [13] the performances of wired and wireless networks using the broker mosquitto are analyzed. The system environment is a wired/wireless net with a publisher client, a broker server and a subscriber client. The performance is measured as the end-to-end delays and as the message loss as a function of the three levels of QoS and the size of the payload (up to 16 Kb).

In [18] the performances of six brokers (mosquitto, active-MQ, hivemq, bevywise, verneMQ, and emqx) are evaluated in terms of message processing rates and under different stress conditions. The tests are designed to analyze their message handling capability, the robustness of implementation, and efficient resource use potential by sending a high volume of short messages (low payload) with a limited set of publishers and subscribers. The performances are quantified in terms of [18, s. 2.4]

- Latency: it denotes the time the service takes to acknowledge a sent message, or the time the service takes to send a published message to its subscriber. Latency can also be defined as the time taken by a messaging service to send a message from the publisher to the subscriber.
- Scalability: it is the ability to scale up with the increase in load without an observable change in latency or availability. The main strategies for scalability are clustering and bridging.
- Availability: it usually refers to the ability of the system to handle a different type of failure in such a manner that is unobservable at the customer's end.

In [16] the performances of MQTT brokers under basic domestic use condition are compared. In this work two experiments are carried out. In the first one a Raspberry Pi board publishes analogical data and a local computer receives the information. The performances of three MQTT brokers deployed in the cloud are compared by measuring the mean latency. In the second test five MQTT brokers are deployed in a local computer wich also plays the role of subscriber. Another local computer is used as publisher. The performances of the brokers are compared by measuring the mean latency as a function of the QoS and the size of the payload.

The present study aims to test the performance of the services offered by some brokers, such as the transmission reliability and the response time, in order to determine the most suitable to be applied in the communication between a nanosatellite and the land terminal.

A total of twenty brokers available on internet were tested, but as they present very different configurations and in order to test under the same conditions, we choose those that meet the following criteria: being free, being deployed in the cloud, and allowing M2M communication without the mandatory use of a dashboard on a web page<sup>1</sup>.

The brokers chosen were:

- saas.theakiro.com [1]
- mqtt.flespi.io [6]
- test.mosquitto.org [19]
- broker.hivemq.org [10]
- mqtt.fluux.io [7]
- broker.emgx.io [5]
- broker.mqttdashboard.com [21]

<sup>&</sup>lt;sup>1</sup> It is important to highlight that in the communication between a satellite and the land terminal the broker does not necessarilly have to be deployed in the cloud. This service can be performed by a local terminal.

# - ioticos.org [11]

Some of these brokers are scalables, which means that they can increase the capacity of the service with the increase in load. The strategies for expanding the service are [4, 18]:

- clustering: ability to share the service across several servers or cores. This is the solution of ActiveMQ, HiveMQ and RabbitMQ..
- bridging: the messages are delivered to other brokers when the processing time exceeds a maximum limit. This is the solution of HiveMQ, Mosquitto, IBM MQ.

For example hivemg and emgx are scalables, whereas akiro is not.

In this work, the results obtained from three experiments carried out under different conditions are presented in order to quantify the performance of the eight MQTT brokers chosen. The performance evaluation considers the *latency* (time elapsed between the delivery of a message and its reception), the reliability (ability to deliver all received messages, without message loss), and the regularity (ability to handle all the messages with similar delays). The goal is to determine the most suitable broker to be used in the communication between a nanosatellite and the land terminal.

The main contribution of the present work is to compare the performance of some brokers not mentioned in the references cited (such as ioticos and akiro) making the appropriate tests for the project for which the selected broker will be used. This work is a revised and extended version of the short paper [24].

# 2 Experimental results

In this section, the results of three experiments carried out in order to quantify the performance of the brokers selected are presented.

The experiments used a WiFi internet connection of 5 GHz, with ping of 53ms and 54mbps and 78mbps of download/upload speed, respectively.

In all the test performed, a local computer executes a VCL application specially developed for these tests using the RAD Studio 10.2 IDE. The MQTT protocol has been provided using TMS MQTT components [26] in the script. Fig. 4 shows the screen of the application.

#### 2.1 First test: *jitter* evaluation

The first test aims to reproduce the project framework, i.e. an IoT device sending data to a land terminal. The IoT board publishes analogical temperature values on a topic head and a local computer is subscribed to this topic. The IoT device publishes 100 strings at predetermined intervals of 100ms, 500ms, and 1000ms, respectively.

The temperature sensor used is the TMP36. This sensor is able to measure temperatures between  $-40^{\circ}C$  and  $125^{\circ}C$  and has an output scale factor of  $10mV/^{\circ}C$ .

A NodeMCU v.1 board will be used as IoT device. It is based on the ESP8266 microcontroller, which allows WiFi connections at 2.4 GHz with 802.11 b/g/n protocol. Its A/D converter supports input signals between 0V and 3.3V and has a resolution of 10 bits.

The subscriber is a Dell Inspiron 5557 computer with processor Intel(R) Core(TM) i7-6500U CPU @ 2.50GHz, 8GB of RAM memory, and a 64 bits Windows 10 Pro as operating system.

Fig. 5 shows the layout of the system used in this test.

The MQTT protocol on the IoT board is provided by the library Pubsubclient.h 2.8 [23]. This library has been specially developed for using on small boards such as Arduino, Raspberry Pi, among other boards with limited processing capability and memory resources. This is very simple to use. Clients can publish QoS 0 messages and can subscribe at QoS 0 or QoS 1. The maximum message size, including the header is 256 bytes (although it is configurable). It supports last will and testament, and

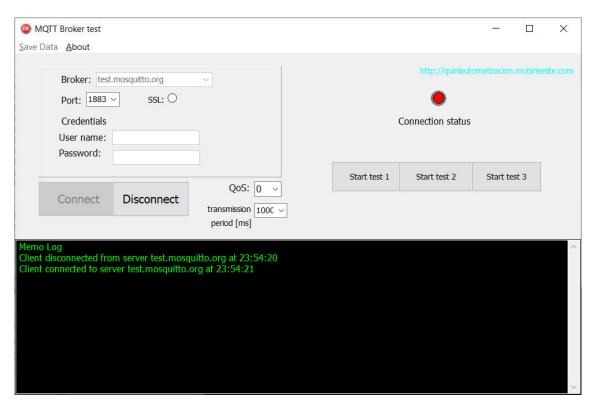


Fig. 4: Application executed by the computer in the tests performed




Fig. 5: System layout in the first and second tests

allows to set the retain flag and to configure the keep alive interval (which is 15 seconds by default). In this first test we use QoS 0, port number 1883 and no testament.

In this experiment, the computer first publishes a message indicating the required transmission interval (100ms, 500ms, or 1000ms) followed by a start command. Once the IoT board receives these messages, it starts to publish 100 temperature measurements at the specified intervals.

Due to the asynchrony between the internal clocks of the clients, it is not possible to obtain an accurate latency value. Instead, the time between the messages received (denoted as *jitter* in [14]) is measured. This is not affected by the asynchrony between the clients, since we take as the reference clock only one of them, namely the subscriber client clock [14].

Table 2 shows the results obtained in this test.

Table 2: **Test 1**. Mean time between messages reception and standard deviation for each transmission interval [ms]

| time interval [ms]       | 1000    |                      | 500    |                      | 100    |                      |  |
|--------------------------|---------|----------------------|--------|----------------------|--------|----------------------|--|
|                          | mean    | $\operatorname{std}$ | mean   | $\operatorname{std}$ | mean   | $\operatorname{std}$ |  |
| saas.theakiro.com        | 1000.8  | 185.87               | 500.99 | 26.52                | 392.08 | 55.57                |  |
| mqtt.flespi.io           | 1001.2  | 188.47               | 501.12 | 18.02                | 102.22 | 119.45               |  |
| test.mosquitto.org       | 1001.1  | 18.50                | 501.01 | 15.62                | 100.89 | 110.7                |  |
| broker.hivemq.org        | 1000.9  | 13.84                | 500.97 | 10.90                | 103.11 | 116.95               |  |
| mqtt.fluux.io            | 1001    | 11.35                | 500.89 | 13.03                | 101.43 | 77.34                |  |
| broker.emqx.io           | 1001.11 | 7.79                 | 500.9  | 10.74                | 190.41 | 178.79               |  |
| broker.mqttdashboard.com | 1000.9  | 10.53                | 500.97 | 15.74                | 102.19 | 114.86               |  |
| ioticos.org              | 1001.5  | 90.12                | 500.25 | 67.84                | 101.4  | 48.06                |  |

In this test there was no message loss. Regularity in the message reception indicates the broker's ability to handle messages at these intervals, which in turn indicates the reliability of the communication between the board and the local client. With the smallest transmission interval, 100ms, some brokers like mqttdashboard seem to block sometimes, so they present large standard deviations. The broker fluux presents the smallest standard deviation on average in the three intervals tested.

With illustrative purposes, Fig. 6 shows the times elapsed between the reception of twenty five messages with transmission rates of  $100 \, ms$ ,  $500 \, ms$  and  $1000 \, ms$  respectively.

#### 2.2 Second test: mean latency between an IoT board and a client

In the second test the latency presented by the brokers will be measured. With this purpose, the computer publishes 100 short messages at predetermined intervals on a topic head. The IoT board receives the messages and simply republishes them on another topic head, which the computer is subscribed to. Latency is measured as the time elapsed from the publication of the message to its reception by the computer. Note that asynchrony between both of the clients is irrelevant in this context.

The devices and the system layout are the same that those used in the first test and shown in Fig. 5.

The publication intervals also are 100ms, 500ms, and 1000ms. The test will be carried out as a function of the QoS with which the computer will publish and receive the messages, while the IoT board will continue to use QoS 0.

The payload of the messages are

message n.  $\#\mathrm{n}^{\circ}$ 

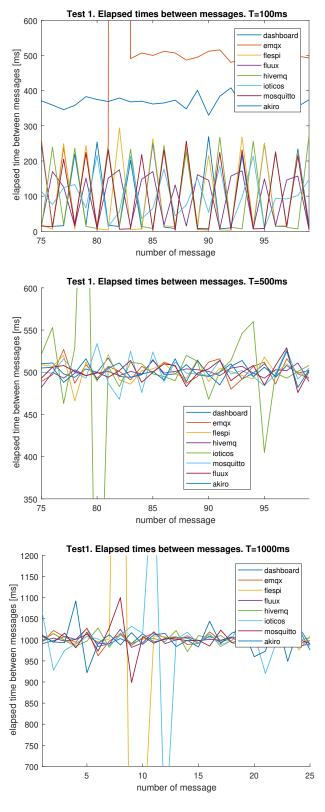


Fig. 6: Elapsed times between the last twenty five received messages published by the IoT board in the first test every 100ms (top), the last twenty five messages and transmission rate of 500ms (middle) and the first twenty five messages and transmission rate of 1000ms (bottom)

so they have from 12 to 14 characters, depending on the number of digits of the message number. The other parameters are the same that those used in the former test.

Table 3 shows the results obtained in this test.

Table 3: **Test2**. Mean latency (top rows) and standard deviation (bottom rows) for each publication interval and each QoS [ms]. X: system collapse.

| QoS                      | QoS 0   |        |        |        | QoS 1  |        | QoS 2  |         |        |  |
|--------------------------|---------|--------|--------|--------|--------|--------|--------|---------|--------|--|
| time interval [ms]       | 1000    | 500    | 100    | 1000   | 500    | 100    | 1000   | 500     | 100    |  |
|                          | 37544   | 74698  | 105100 | 35569  | 71290  | 96813  | 31957  | 66659   | 94927  |  |
| saas.theakiro.com        | 18084   | 30955  | 27985  | 17874  | 27611  | 38708  | 17317  | 32379   | 38810  |  |
|                          | 552.78  | 552.73 | 1242.4 | 547.15 | 558.05 | 8474.5 | 612.07 | 1601.1  | 11902  |  |
| mqtt.flespi.io           | 15.18   | 24     | 305.15 | 18.67  | 16     | 4802   | 256.45 | 625.11  | 7460   |  |
|                          | 544.06  | 552.62 | 1424.4 | 507.07 | 685.63 | 7845   | 778.8  | 932.99  | 37     |  |
| test.mosquitto.org       | 186.1   | 173.75 | 605.12 | 15.27  | 455.49 | 4419   | 19.2   | 113.71  | X      |  |
|                          | 501.74  | 508.3  | 1177.2 | 512.41 | 530.39 | 7178.4 | 518.26 | 550.04  | 1067.5 |  |
| broker.hivemq.org        | 16.65   | 15.01  | 284.01 | 19.09  | 15.57  | 4084.6 | 23.57  | 238.36  | 6523.8 |  |
|                          | 383.78  | 373.27 | 974.18 | 368.46 | 380.05 | 3989   | 398.86 | 357.17  | 7217.8 |  |
| mqtt.fluux.io            | 143.35  | 18.49  | 272.83 | 19.24  | 26.94  | 2120   | 180.31 | 24.61   | 4278.9 |  |
|                          | 568.87  | 575.67 | 11005  | 579.75 | 562.49 | 8392   | 568.41 | 1858    | 11734  |  |
| broker.emqx.io           | 21.38   | 14.20  | 14513  | 19.12  | 13.98  | 4880.9 | 14.19  | 762.25  | 7284   |  |
|                          | 569.57  | 579.35 | 1128.8 | 559    | 594.69 | 8103.3 | 568.12 | 845.04  | 11029  |  |
| broker.mqttdashboard.com | 124.70S | 29.83  | 291    | 23.25  | 221.3  | 4564.4 | 15.1   | 186.18  | 6845.1 |  |
|                          | 393.35  | 410.21 | 762.9  | 218.6  | 173.2  | 932.83 | 126.66 | 269.68  | 751.1  |  |
| ioticos.org              | 898.75  | 794.4  | 472.64 | 307.56 | 204.60 | 661.73 | 17.27  | 376.139 | 490.06 |  |

The broker akiro presented the largest end-to-end delays.

When the elapsed time is greater than the publication interval, it increases monotonically with the message number because the messages accumulate in the queue waiting to be processed by the broker, both when the computer sends the message to the IoT board and when the IoT board returns the message back to the computer. For example, with the broker hivemq, QoS 1, T=100ms, the delays between the messages 17 and 23 were 2371 2522 2686 2866 2986 3122 3255 [ms].

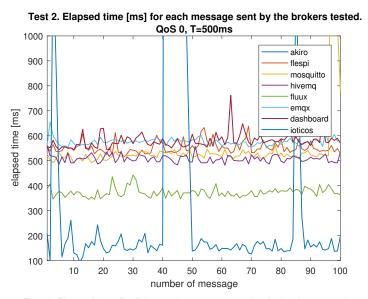
With QoS 2 and transmission interval equal to 100ms, the broker mosquitto collapsed.

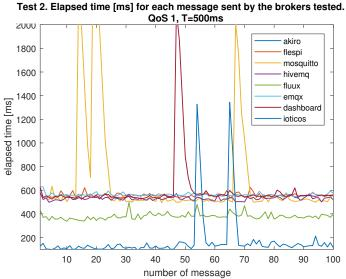
Sometimes, some brokers temporarily block. This implies an increment of the standard deviation. For example, with the broker ioticos, QoS 0 and T=500ms, the message 41 took 4487ms, a much greater value than the average presented by this broker in this test (410.21ms).

Fig. 7 shows the delays presented by the brokers tested with interval equal to 500ms. The plots of the broker akiro are not shown because its minimum elapsed times were 4883ms, 3558ms and 4592ms for each QoS respectively. Note that with QoS 2, the brokers that cannot process the delivery of messages in a time less than the transmission interval have monotonically incresing delays on average.

Fig. 8 shows the minimum, mean and maximum elapsed times presented by the brokers tested for each transmission interval and each QoS used. Also here, the bars corresponding to the broker akiro are not shown because its delays were greater than those plotted.

The broker ioticos, althought sometimes blocks, presents the smallest mean latency. The broker fluux has more regularity presenting the smallest standar deviation on average.





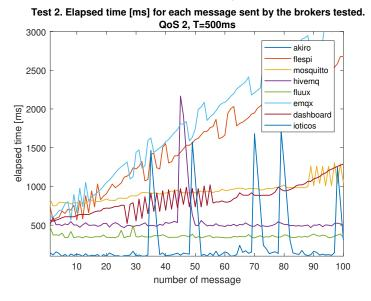
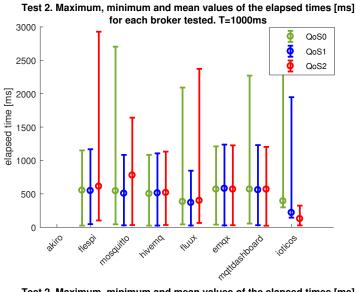
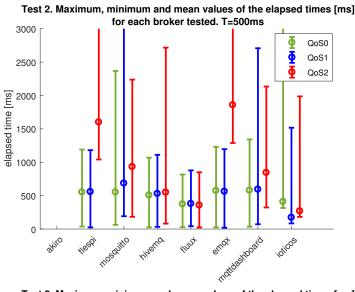


Fig. 7: Elapsed times of the messages published in the second test every 500ms and QoS 0 (top), QoS 1 (middle) and QoS 2 (bottom) ISSN 1514-6774





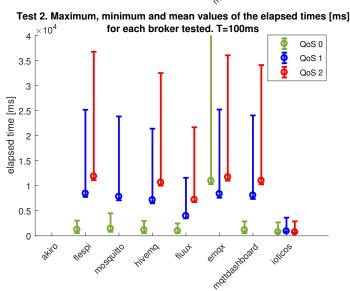


Fig. 8: Minimum, mean and maximum elapsed times of the messages published in the second test with transmission intervals of 1000ms (top), 500ms (middle) and 100ms (bottom) for each QoS tested ISSN 1514-6774

# 2.3 Third test: mean latency between a client and itself

In this test the latency presented by the brokers will be measured independently of the speed of response of the IoT board, which will not be used in this test. For that reason, the local computer will be publisher and also subscriber, so it must subscribe the topic to which it publishes the messages. Fig. 9 shows the system layout used in this test.




Fig. 9: System layout used in the third test

The latency will be measured as the end-to-end delay between the transmission and the reception of a message. The measurements will be made as a function of the QoS. The transmission intervals will be the same that those used in the two former tests. The payload also is the same that the used in the second test, as well as the other parameters.

Table 4 shows the results of this test.

The results obtained in this test are not significantly different from those obtained in the second test, except for the fact that the mean latencies are lower than those presented in the former test. It was expectable, because in this test the messages are not sent to the IoT board, the path taken is from the computer to the broker and back to the computer.

Here again the broker mosquitto collapsed when QoS 2 and transmission interval equal to 100ms were used. The broker emqx lost 15 messages when QoS 0 and interval equal to 100ms were used.

Here again, the broker ioticos presented the smallest mean latency, while the broker fluux presented the smallest standard deviation on average.

#### 3 Conclusions

The measurements obtained in the test performed allow us to reach some important conclusions.

The brokers saas.theakiro.com and broker.emqx.io presented higher latency than their competitors. The latter lost data when subjected to a slightly increased stress condition.

In all the tests carried out here, the smallest latency was presented by the broker ioticos.org. Even when messages accumulate in the queue, this broker is the fastest one to process them. This broker is not tested in any of the references cited, which is a contribution of the present study.

The broker mqtt.fluux.io presented the smallest standard deviation on average, which means that it is the one that more regularly handles the data transmission.

The broker ioticos.org requires the use of credentials, for which users must sign up. It also has the particularity of providing a root topic when a project node is created in the web page. The topic of all the messages sent by the publishers and all the topics subscribed by the subscribers in the network

| QoS                      | QoS 0  |        |         | QoS 1  |        |        | QoS 2  |        |        |  |
|--------------------------|--------|--------|---------|--------|--------|--------|--------|--------|--------|--|
| time interval [ms]       | 1000   | 500    | 100     | 1000   | 500    | 100    | 1000   | 500    | 100    |  |
| .1. 1:                   | 1185.7 | 1397.7 | 31035   | 1194.8 | 11421  | 35168  | 1174.4 | 14381  | 32598  |  |
| saas.theakiro.com        | 51.05  | 7292.8 | 18185   | 104.09 | 6381   | 19027  | 63.23  | 7888   | 17927  |  |
|                          | 290.77 | 295.1  | 908.2   | 321.63 | 292.71 | 8474   | 297.86 | 1662   | 11741  |  |
| mqtt.flespi.io           | 12.17  | 53.90  | 288.87  | 14.23  | 13.31  | 4965   | 12.95  | 774.46 | 7332   |  |
|                          | 277.85 | 287.93 | 880.75  | 286.56 | 279    | 7642   | 551.66 | 1056   |        |  |
| test.mosquitto.org       | 12.95  | 13     | 288.55  | 17.48  | 13.82  | 4439   | 17.79  | 313.95 | X      |  |
|                          | 313.02 | 308.89 | 907.07  | 294.93 | 302.69 | 8758   | 297.99 | 1703.4 | 1178   |  |
| broker.hivemq.org        | 14.37  | 12.32  | 285.67  | 13     | 13.66  | 5109   | 11.76  | 807.42 | 7375   |  |
|                          | 203.77 | 204.86 | 748.03  | 190.58 | 202.99 | 3935.5 | 213.16 | 224.95 | 8682.1 |  |
| mqtt.fluux.io            | 12.77  | 11.98  | 266.69  | 14.83  | 12.77  | 2195   | 15.18  | 16     | 4865   |  |
|                          | 301.2  | 302.02 | 917.81  | 321.2  | 429.76 | 7974   | 423.1  | 549.15 | 11038  |  |
| broker.emqx.io           | 10.54  | 10.96  | 298.82  | 16.81  | 88.26  | 4666   | 86.43  | 135.52 | 6906   |  |
|                          |        |        | L.D.=15 |        |        |        |        |        |        |  |
|                          |        | 297.29 | 906.21  | 302.88 | 312.35 | 9050   | 329.57 | 1846   | 12110  |  |
| broker.mqttdashboard.com | 15.55  | 14.78  | 299.36  | 25.84  | 14.54  | 5279   | 20.14  | 904.33 | 7603   |  |
|                          | 71.25  | 87.08  | 546.07  | 92.67  | 93.1   | 542.79 | 79.1   | 72.74  | 540.75 |  |
| ioticos.org              | 10.82  | 17.09  | 276.85  | 16.78  | 14.78  | 277.88 | 12.09  | 12.68  | 276.23 |  |

Table 4: **Test3**: Mean latency (top rows) and standard deviation (bottom rows) for each publication interval and each QoS [ms]. X: system collapse. L.D.= lost data.

must begin with this root topic. Of course, subtopics can be added at the end of the root topic. Using the root topic prevents devices outside the network from exchanging messages with devices used in the project.

Unlike the test carried out in [14, 13, 16], here we are not interested in evaluating the performance of the brokers as a function of the payload size, because in our application the messages sent by the nanosatellite to the land terminal will be short strings containing data measured.

As a future work we propose to perform tests closer to the real need for communication with a nanosatellite, for example using the sensors that will effectively be used in the project and the transmission interval necessary to send all the data collected daily during the short connection time.

## References

- 1. Akiro: saas.theakiro.com. Available at https://www.akiroio.com/ (2022), last accessed October 3, 2022
- Banks, A., Gupta, R.: MQTT version 3.1.1. Oasis standard. http://docs.oasisopen.org/mqtt/mqtt/v3.1.1/os/mqtt-v3.1.1-os.html (2014)
- 3. Chilukuri, R.T.: Public brokers. Available at https://github.com/mqtt/mqtt.org/wiki/public\_brokers (2021)
- Crespo, E.: Aprendiendo arduino. MQTT. Available at https://aprendiendoarduino.wordpress.com/2018/11/19/mqtt/ (2018)
- 5. Emqx: broker.emqx.io. An open-source, cloud-native, distributed MQTT broker for IoT. Available at https://www.emqx.io/, last accessed October 3, 2022
- Flespi: mqtt.flespi.io. MQTT broker. Available at https://flespi.com/mqtt-broker, last accessed October 3, 2022
- 7. Fluux: mqtt.fluux.io. Available at https://flespi.com/mqttbroker, last accessed October 3, 2022
- 8. Gubbia, J., Buyyab, R., Marusic, S., Palaniswami, M.: Internet of Things (IoT): A vision, architectural elements, and future directions. Future Generation Computer Systems **29**(7), 1645–1660 (2013). https://doi.org/10.1016/j.future.2013.01.010
- Gupta, P., Indhra Om Prabha, M.: A survey of application layer protocols for internet of things. In: 2021 International Conference on Communication information and Computing Technology (ICCICT). pp. 1–6 (2021). https://doi.org/10.1109/ICCICT50803.2021.9510140

- 10. Hivemq: broker.hivemq.com. Available at https://www.hivemq.com/downloads/, last accessed October 3, 2022
- 11. Ioticos: ioticos.org. Available at https://www.ioticos.org, last accessed October 3, 2022
- 12. Kotak, J., Shah, A., Shah, A., Rajdev, P.: A comparative analysis on security of MQTT brokers. In: Proceedings of the 2nd Smart Cities Symposium (SCS 2019). pp. 1–5. Bahrain (2019). https://doi.org/10.1049/cp.2019.0180
- 13. Lee, S., Kim, H., Hong, D., Ju, H.: Correlation analysis of MQTT loss and delay according to QoS level. In: Proceedings of the International Conference on Information Networking (ICOIN). Bangkok, Thailand (2013). https://doi.org/10.1109/icoin.2013.6496715
- Luzuriaga, J.E., Cano, J.C., Calafate, C., Manzoni, P., Perez, M., Boronat, P.: Handling mobility in IoT applications using the MQTT protocol. In: Proceedings of the 2015 Internet Technologies and Applications (ITA). pp. 245–250. Wrexham, UK (September 2015). https://doi.org/10.1109/ITechA.2015.7317403
- 15. Mayer, R., D'Angiolo, F., Caporaletti, G., Contreras, D., Perez, H., Collado, F., Loiseau, M.: Estudio y recomendación de computadoras de abordo para Cubesat. Tech. report, Technology and Administration Department. National University of Avellaneda, Avellaneda, Argentina (2022)
- Mishra, B.: Performance evaluation of MQTT broker servers, Lecture Notes in Computer Science, vol. 10963, pp. 599–609. Springer International Publishing (2018). https://doi.org/10.1007/978-3-319-95171-3\_47
- 17. Mishra, B., Kertesz, A.: The use of MQTT in M2M and IoT systems: a survey. IEEE Access 8 (2020). https://doi.org/10.1109/ACCESS.2020.3035849
- 18. Mishra, B., Mishra, B., Kertesz, A.: Stress-testing MQTT brokers: A comparative analysis of performance measurements. Energy 14(18) (2021). https://doi.org/10.3390/en14185817
- Mosquitto: test.mosquitto.org. MQTT broker. Available at http://test.mosquitto.org/, last accessed October 3, 2022
- 20. MQTT: The standard for IoT messaging. Available at https://mqtt.org/
- 21. MqttDashboard: broker.mqttdashboard.com. Available at http://www.mqtt-dashboard.com/, last accessed October 3, 2022
- 22. Naik, N.: Choice of effective messaging protocols for iot systems: MQTT, CoAP, AMQP and HTTP. In: 2017 IEEE International Systems Engineering Symposium (ISSE). pp. 1–7 (2017). https://doi.org/10.1109/SysEng.2017.8088251
- 23. O'Leary, N.: Pubsubclient: Arduino client for MQTT. Available at https://github.com/knolleary/pubsubclient (2020)
- 24. Pazos, F.: Performance evaluation of MQTT broker servers deployed in the cloud. In: Memorias De Las JAIIO. vol. 9 (2023), available at: https://ojs.sadio.org.ar/index.php/JAIIO/article/view/638
- 25. Soni, D., Makwana, A.: A survey on MQTT: A protocol of Internet of Things (IoT). In: Proceedings of the International Conference on Telecommunication, Power Analysis and Computing Techniques (ICTPACT). Chennai, India (2017)
- $26. \ TMS: MQTT\ software.\ Developer\ guide.\ Available\ at\ https://download.tmssoftware.com/Download/Manuals/TMSMQTTDevGuide.pdf\ (2020)$
- Yokotani, T., Sasaki, Y.: Comparison with HTTP and MQTT on required network resources for IoT. In: 2016 International Conference on Control, Electronics, Renewable Energy and Communications (IC-CEREC). pp. 1–6 (2016). https://doi.org/10.1109/ICCEREC.2016.7814989